# **CS 335** — **Software Development**

Introduction/Review of Object-Oriented Concepts

Jan 14, 2009

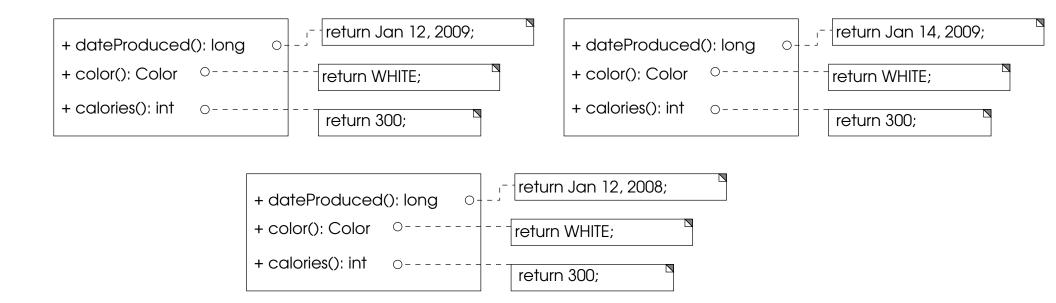
# **Objects**

+ dateProduced(): long o	return Jan 12, 2009;
+ color(): Color O	return WHITE;
+ calories(): int	return 300;

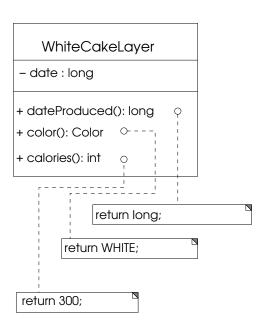
### Objects don't need classes

```
typedef int Color;
unsigned long int _dateProduced() { return 862547416; }
Color _color() { return 0; }
int _calories() { return 300; }
struct {
  unsigned long int (*dateProduced) ();
  Color (*color)();
  int (*calories)();
} aWhiteCake = { _dateProduced, _color, _calories };
```

## **Several similar objects**




#### **Classes**



```
class WhiteCakeLayer {
   private long date;
   public WhiteCakeLayer() {
        date = System.currentTimeMillis();
   }
   public long dateProduced() { return date; }
   public Color color() { return Color.WHITE; }
   public int calories() { return 300; }
}
```

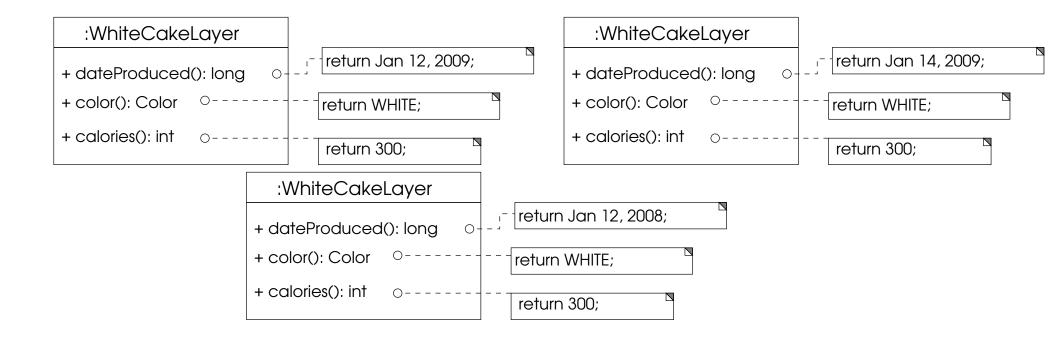
"An object's implementation is defined by its **class**. The class specifies the object's internal data and representation and defines the operations the object can perform." DP, pg 14

#### **UML**



Scott Adams. ©1995, Universal Features Syndicate

## What has changed?



### **Commonality among classes**

```
class WhiteCakeLayer {
  private long date;
  public WhiteCakeLayer() {
                                                     class ChocolateCakeLayer {
        date = System.currentTimeMillis();
                                                        public Color color() { return Color.BLACK; }
                                                        public int calories() { return 500; }
  public long dateProduced() { return date; }
  public Color color() { return Color.WHITE; }
  public int calories() { return 300; }
                                                     class VelvetCakeLayer {
                                                        public Color color() { return Color.RED; }
                                                        public int calories() { return 450; }
class YellowCakeLayer {
  public Color color() { return Color.YELLOW; }
  public int calories() { return 400; }
```

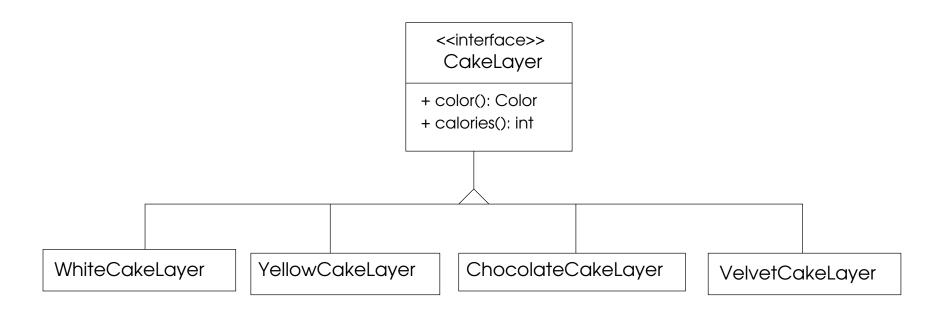
### **Types**

"The set of all signatures defined by an object's operations is called the **interface** to the object. An object's interface characterizes the complete set of requests that can be sent to the object. Any request that matches a signature in the object's interface may be sent to the object. A **type** is a name used to denote a particular interface."

DP, pg 13

"It's important to understand the difference between a object's class and its type. An object's class defines how the object is implemented. The class defines the object's internal state and the implementation of its operations. In contrast, an object's type only refers to its interface—the set of request to which it can respond. An object can have many types, and objects of different classes can have the same type."

# **Subtyping**



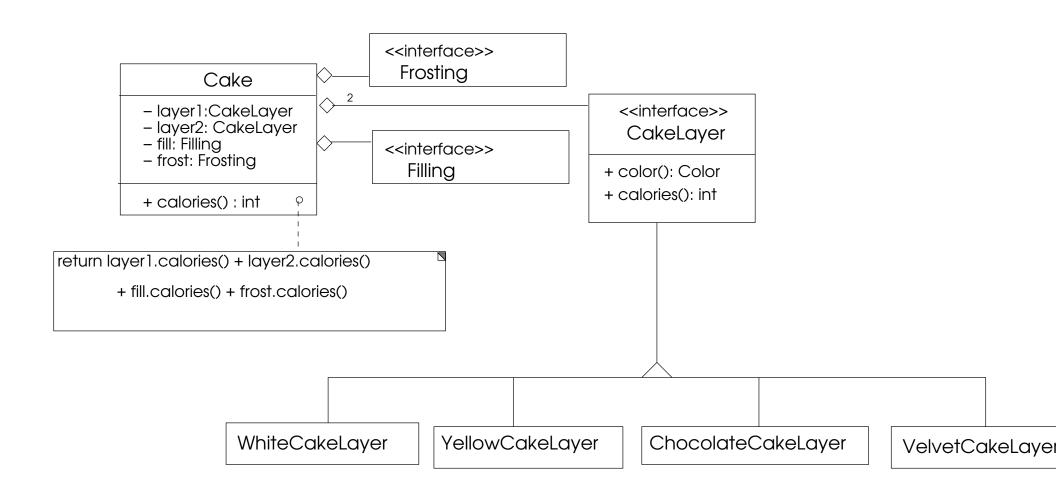
### Liskov substitution principle

If for each object  $o_1$  of type S, there is an object  $o_2$  of type T such that for all programs P defined in terms of T, the behavior of P is unchanged when  $o_1$  is substituted for  $o_2$ , then S is a subtype of T.

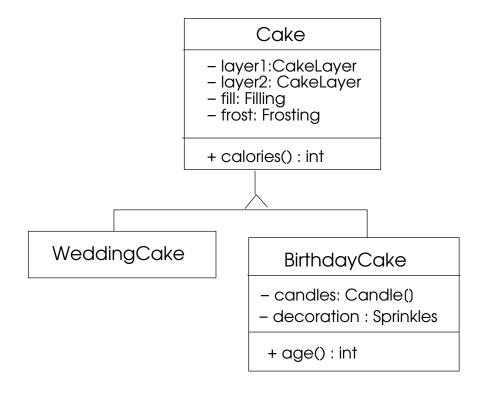
Barbara Liskov, "Data Abstraction and Hierarchy," SIGPLAN Notices, 23.5, May 1988.

If a value of type S can be substituted into any context where a value of type T is expected, then S is a subtype of T.

## Interchangeablility



#### **Class extension**



### Class extension vs. interface implementation

"It's also important to understand the difference between class inheritance and interface inheritance (or subtyping). Class inheritance defines an object's implementation in terms of another object's implementation. In short, it's a mechanism for code and representation sharing. In contrast, interface inheritance (or subtyping) describes when an object can be used in place of another.

"It's easy to confuse these two concepts, because many languages don't make the distinction explicit."

#### Inheritance and reuse

"Because inheritance exposes a subclass to details of its parent's implementation, it's often said that "inheritance breaks encapsulation." The implementation of a subclass becomes so bound up with the implementation of its parent class that any change in the parent's implementation will force the subclass to change."

# Two principles

Program to an interface, not an implementation.

DP, pg 18

Favor object composition over class inheritance.